

Not all learners are succeeding...

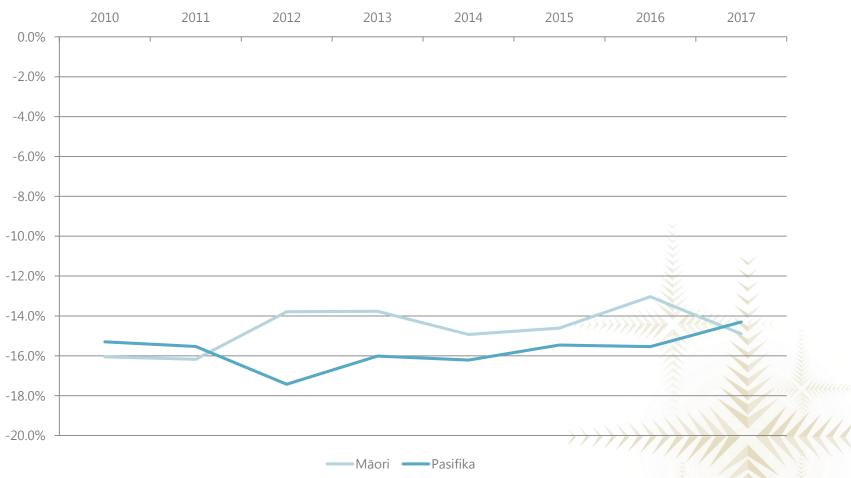
6-Year Qualification Completion rates (level 7 degrees)

Te Amorangi Mātauranga Matua



And not much has changed

6-Year Qualification Completion rates (level 7 degrees) – compared to non-Māori/non-Pasifika





What we are looking for

- an understanding of what parity will look like across the tertiary system and for each Tertiary Education Organisation
- > a commitment from governance & management to achieving parity of achievement
- teaching and learning that responds to the needs of Māori, Pasifika and all underserved learners
- > support for Māori and Pasifika students and their families to make informed decisions about, and successful transitions into, tertiary education.





Working with the sector

Inform

- Ngā Kete (Qlik) Apps
 - My Performance
 - My Commitments
- clarity about the specific changes we want to see
- > share best practice
- post-study outcomes (available soon)

Influence

- understanding barriers to success
- understand evidence and solutions
- engage with Māori and Pasifika leaders in your organisation
- organisational selfassessment
- best practice sector workshops
- monitoring impacts and outcomes

Invest

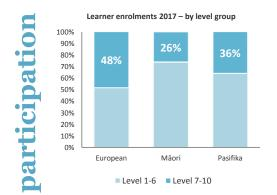
- evidence-based initiatives which reduce disparities
- remove funding from provision with poor educational performance
- further investment in high performance for Māori and Pasifika



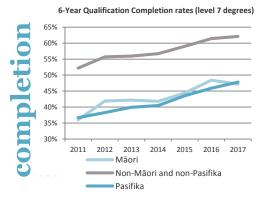
ōritetanga learner success



Within **five years** we intend to achieve **participation** and **completion** patterns for Māori and Pasifika that are the same as for other New Zealanders in the tertiary system. We want to ensure that **each learner** receives what they need to be **successful** through the **intentional design** of the learning experience



Nearly half of all learners enrol in qualifications at level 7 or above – compared to just over one-third of Pasifika learners and one-quarter of Māori learners



Less than half of Māori and Pasifika learners who enrol in a bachelors degree complete their qualification in 6 years (compared with more than 62% for all other learners)

A tertiary education system that works for <u>everyone</u>



Learners

Enhanced careers guidance and information to enable learners to navigate the tertiary system



Influencers

Information and tools for parents, whānau, aiga, iwi and communities to help them support



TEO governance & management

Supporting
TEOs' capability
to drive learner
success
throughout the
whole of their
organisations



TEC investment decisions

Working alongside tertiary organisations to ensure we have the system right and investing in success for all learners



TEC

A shared 'whole of TEC' mission.

Whakapakiri – raising the cultural intelligence, capabilty and confidence of TEC staff.

Leadership, project managment, and communications

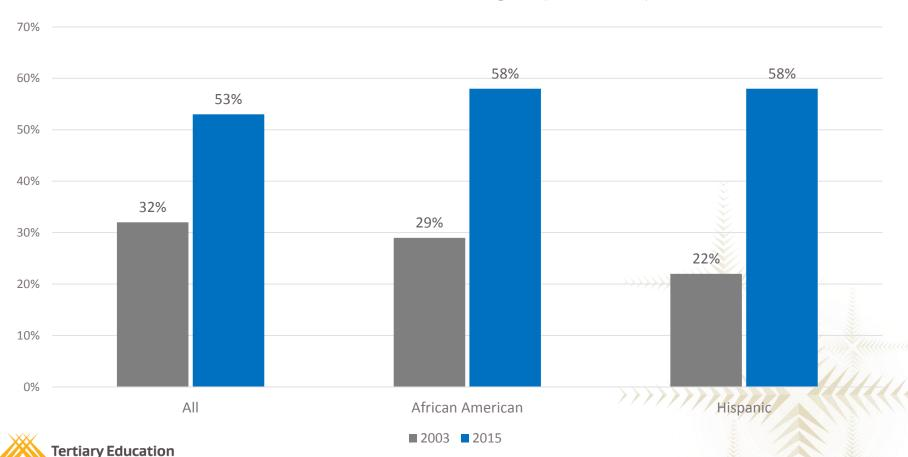
Closing the gap

Commission Te Amorangi Mātauranga Matua



Georgia State University

6 Year Graduation Rate – Degrees (2003 & 2015)





Achieving the Dream™

Community Colleges Count



4 million students



220 colleges



40 States + D.C.





Tuitui tangata, tuitui korowai











For more information

Paora Ammunson
Tertiary Education Commission Te Amorangi Mātauranga Mauta
Paora.Ammunson@tec.govt.nz